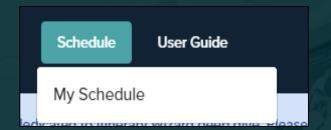
UK PM&R INTERVIEW FORMAT / FAQ

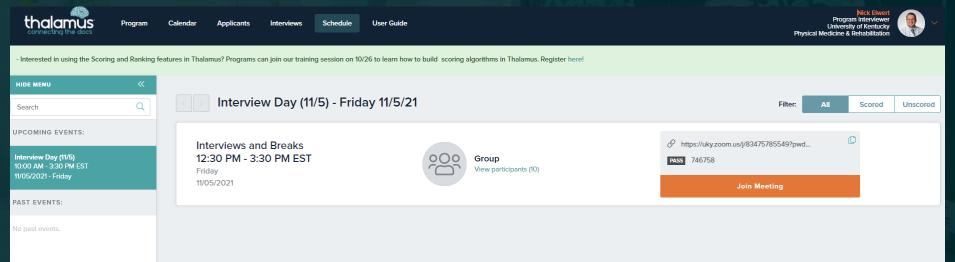
2022-2023

STEP I : VIEWINGYOUR SCHEDULE IN THALAMUS

Click the "Schedule" tab in the upper left-hand corner



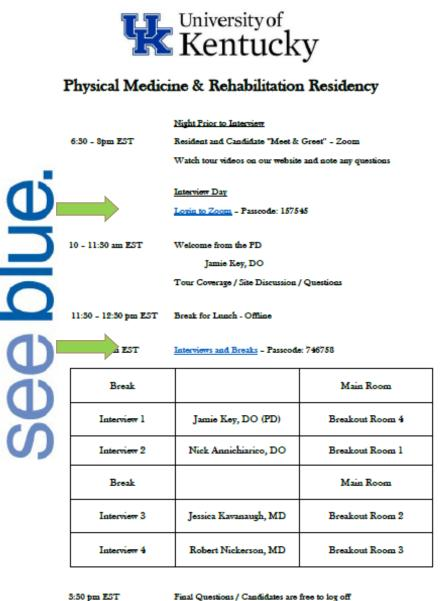
Then, click "my schedule to view your schedule – a more detailed breakdown is provided to your in your welcome email



STEP 2: LOGIN TO ZOOM

Follow the links provided to you for your interview sessions. These can be found:

- In Thalamus (my schedule)
- On your personal schedule (shown to the right)
- In the email sent by the coordinator



3:30 pm EST

STEP 3 : PRIORTO INTERVIEWS

×

Ensure your camera and microphone are connected

You may chat with others while you wait or feel free to turn your camera/microphone off

You will be sorted into your interview breakout room

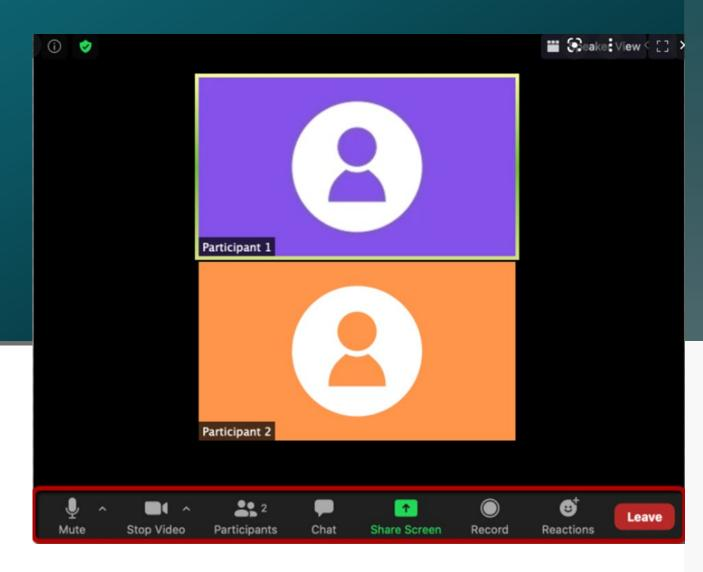
	Committee						 Skit Fult Skit Fult 	>
	dan L		Therapy II		ł	į		
-	.adail		Condy IN		#T	Ĩ		
			Tany V					
Stop Video		Security		hat Share Screen		tions		End

STEP 4: INTERVIEWS

Once you have joined the meeting, you will have 20 minutes to interview. You will be sent notifications at the 5 and 0 minute remaining marks. Should you go over 5 minutes past the end time, the meeting will be manually ended.

Once ended you'll return to the main room.

Note: if you need assistance from the coordinator, please use the "invite" button to invite them into the room to assist. The chat in a breakout room cannot be seen by those in the main lobby / other breakout rooms.



THINGS TO KNOW

Lunch

Lunch is offline to allow each candidate to eat/take a break/prep for their interviews. You will not be online or in zoom during this time.

THINGS TO KNOW (CON'T)

Breaks

You get (2) 20 minute breaks where you will be staying in the main room with the program coordinator and a resident (you will not be sorted into a breakout room). This is a great time to ask questions, make conversation, and rest between interviews. Don't stress, we're here to help!

THINGS TO KNOW (CON'T)

10 minute intervals between interviews

You get ~10 minutes between each interview to decompress, grab some water, etc. During this time, you can mute/turn your camera off in the main room or make conversation, this is just the waiting period between interviews/breaks.

THINGS TO KNOW (CON'T)

Informational (end of day)

This small segment at the end of the day will allow you all to ask any follow-up questions, make suggestions, or just chat with us prior to logging off. We welcome any feedback and want to say bye before we logoff!

WE CAN'T WAIT TO MEET YOU!

E

GME Program Coordinator Ø

leslie.justice@uky.edu

859-323-8244